TEAMS SET UP

If a pop-up appears with Teams "wants to use your microphone or camera", select Allow.

START YOUR CLASS

Select the Teams app from the desktop to launch

Find your meeting and **select Join Now** avoid using audio prior to the start of class.

Select More Actions and select Device Settings (fig. 1)

Device Settings should be:

Audio Devices – Select default "Option"

Speaker – Select option with "Creston"

Microphone – Select option with "Echo Cancelling"

Camera – Select Streaming Video (fig. 2)

Turn on both Camera and Microphone (fig. 2)

Optional - If you want to record the session from MS Teams, **select Start recording** to record in Stream. (fig. 3) You can also record from YuJa, see the Yuja handout.

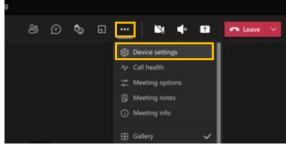


fig. 1

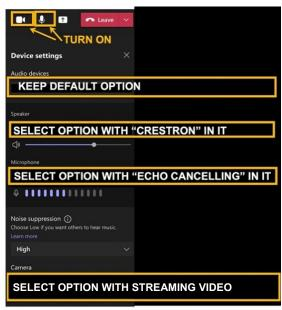


fig. 2

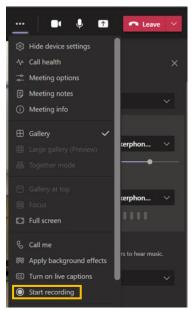


fig. 3

