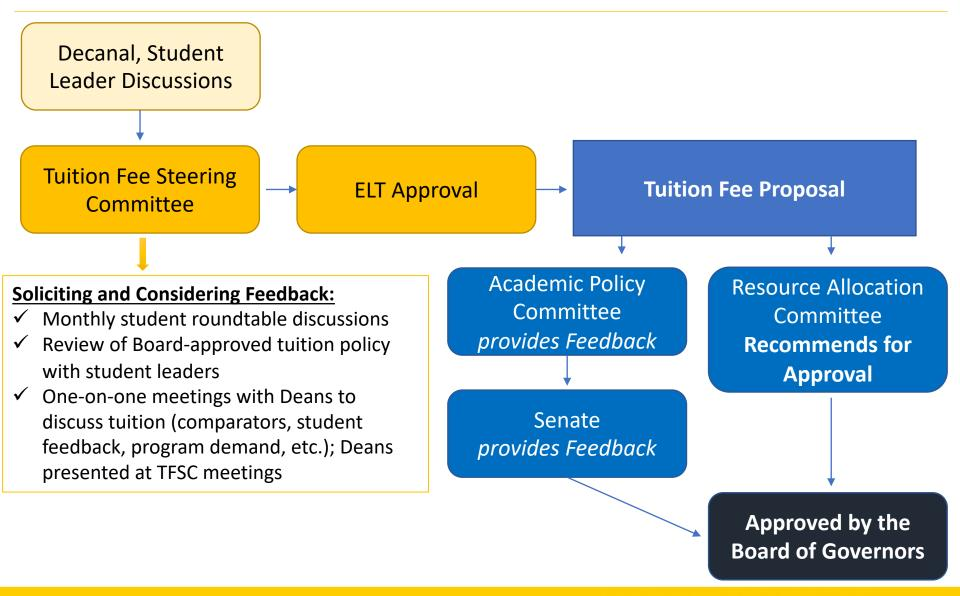
# 2023/24 Proposed Tuition and Compulsory Ancillary Fees

Senate
April 13, 2023



# **Tuition Fee Approval Process and Feedback Solicitation**





# **Executive Summary: Tuition Fees**

# Framework recently provided by the Province (March 2023):

#### **Domestic Ontario Student Tuition**

- Current general freeze continues for in Province students for 2023/24
- MCU accepting applications for revisions re: Tuition Anomaly

#### **Domestic Out Of Province Student Tuition**

- Out of Province rates can be increased by up to 5%
- Recommend increase of 5% for all Undergraduates and Masters; 0% PhD

# <u>Domestic Unregulated (not covered by MCU framework) Course Based Masters:</u>

- These programs are not regulated by the MCU and the Domestic Tuition Framework does not apply; enrolment in programs predominantly Visa
- Will be subject to the same % increase as the International Course Based Masters and includes the following programs:
  - Master of Actuarial Science, Master of Applied Computing, Master of Management, Master of Medical Biotechnology, and Master of Materials Chemistry & Engineering.



# **Executive Summary: Tuition Fees**

# **Domestic Ontario Student Tuition Anomaly Adjustment**

- Institution can propose up to 3 programs with lower-than-average tuition fees
  - If rates are 15%+ lower than sector average for comparable programs
  - Increases of up to 7.5% per year, over multi-year timeframe, up to sector average
  - Nursing programs not eligible for participation
- Applicable to first year incoming students starting 2023/24
  - All upper year students are not impacted (similar to the UWindsor international tuition guarantee)
  - If multi-year framework approved, fee increase would continue in subsequent years
- UWindsor applications submitted for:
  - Law JD (17% below sector average)
  - 2. Engineering undergraduate (16% below sector average)
  - 3. Business undergraduate (24% below sector average)



# **Executive Summary: Tuition Fees**

# **International Student Tuition**

- Third year of the UWindsor tuition guarantee; freezing rates for all returning international students (all levels of study and all programs)
- For students starting in 2023/24 ("Cohort 2023/24"), Steering Committee proposes rates based on shared principles:
  - Consistency with competitor's rates across Canada
  - Feedback from recruiters, Deans, students and prospective students
  - Student demand for the program
  - Comparability of cost per student
    - Domestic Tuition + Government Grant (WGU-based) ≈ International Tuition



# **International Tuition Rate Proposal: Undergraduate**

# Undergraduate

# 2023/24 Cohort

All programs 0%

## **Returning Students**

All programs	0%
--------------	----

#### **Impact**

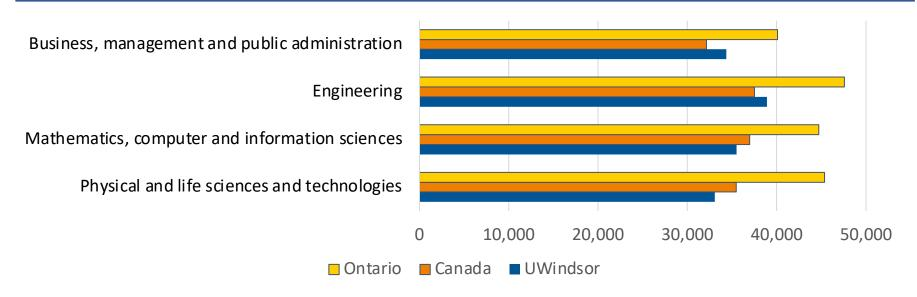
- 754 projected students overall
- 2023/24 Cohort Budget (Fall): 130 students

- Committee conducted a cross-Country tuition scan for undergraduate this year (versus Ontario only)
- Students in this category more price sensitive;
   UW consistently not meeting SEM goals for this student group
- Undergrads are included in the UWindsor Tuition Guarantee
- Continued enhancement of scholarship offerings planned for 2023/24



# **International Tuition Rate Proposal: Undergraduate**

# **Undergrad VISA Tuition Rate Scan: Ontario versus Canada versus UWindsor**



Statistics Canada. Table 37-10-0224-01 International undergraduate tuition fees by field of study (constant dollars)

- Undergraduate programs have decreased in popularity, while professional graduate programs have become the favourite choice for international students.
- Price sensitivity in this category is starting to become visible in study permit trends
  - Provinces with lower average undergraduate tuition rates (NFLD, MB, NS, AB) are seeing highest growth rates in undergraduate space



# **US Neighbour Rate**

# US Neighbour Rate: Undergraduate

In scope first entry undergraduate programs; all years	\$8,000 CAD
In scope second entry (Law Dual JD, Education) undergraduate programs; all years	\$10,700 CAD

# US Neighbour Rate: Research-Based Graduate

In scope research-based	\$6,710 CAD
programs; all years	
(includes MBA and MBA for	
Managers and Professionals)	

- Rate for first entry undergraduate programs to be calculated under new simple method "Average of top 3 Michigan Competitors, without Exchange Rate"
- Available to all American students
- Students under this strategy are <u>not</u> part of the UWindsor Tuition Guarantee
- New for 2023/24: Inclusion of Master of Business Administration and Master of Business Administration for Managers & Professionals.



# International Tuition Rate Proposal: Research Based Graduate & PhD

## **Research Based Masters**

## 2023/24 Cohort

All programs 2%

#### **Returning Students**

All programs 0%

#### **PhD**

#### 2023/24 Cohort

All programs 0%

#### **Returning Students**

All programs 0%

#### **Impact**

- 608 projected students overall
- 2023/24 Cohort Budget (Fall): 155 students

- No increase at UWindsor for research based students in upper years; desire to remain at or slightly above the median in Ontario
- Revenues generated from increased tuition in research based masters students directly invested to scholarship fund
- PhD freeze continues; critical to research growth
- Guarantee provided for 9 terms (Masters); 18 terms (PhD)



# International Tuition Rate Proposal: Cohort-Based Masters (CBM)

#### **Cohort-Based Masters**

# 2023/24 Cohort

Program	% Inc.	\$ Inc./ Term
Master of Business Administration Master of Business Administration – Accounting MBA for Managers and Professionals Master of Management	8.1% 8.0% 5.0% 9.7%	\$900 \$1,256 \$555 \$950
Master of Engineering Master of Engineering Management	8.1% 9.4%	\$388 \$750
Master of Actuarial Sciences Master of Applied Computing Master of Applied Economics and Policy Master of Materials Chemistry and Engineering Master of Medical Biotechnology Master of Translational Science	5.0% 9.2% 5.0% 1.6% 7.8% 1.6%	\$425 \$800 \$413 \$125 \$675 \$125

# **Returning Students**

All programs	0%
1 0	

## **Impact**

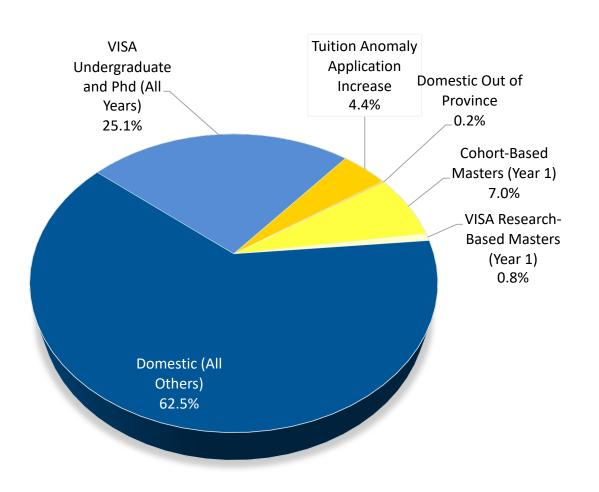
- 3,785 projected students overall
- 2023/24 Cohort Budget (Fall):1,071 students

- Significant feedback from Deans, including discussion on best comparative programs, program demand and other factors.
- Inflation rate (calendar 2022) of
   6.8% used as reference point
- Committee's focus was on comparable programs, market acceptance of rates



# **Impact of Student Tuition Increases**

# **% Student Body Subject to Tuition Increase**



 Should the Board approve the proposed tuition rates, and the MCU Anomaly Fund application be successful,
 12% of UWindsor students will be impacted by a rate change

# **2023/24 Compulsory Ancillary Fees**

- Ancillary Fee Protocol Board approves new/changes to fees
  - majority of voting members must be students
- CPI rate provided by the Canadian Federation of Students (CFS) for the 2023/24 academic year is **6.8028**%
- Changes relate to CPI increase, student organization fee changes, and increased costs
- Cost Recovery Course Fees new course fees and changes to some course fees for increase in cost of supplies and field trip expenses



# 2023/24 Proposed Tuition and Compulsory Ancillary Fees

